epd




Xypex Coatings (Xypex Concentrate and Xypex Modified)

ENVIRONMENTAL PRODUCT DECLARATION

In accordance with ISO 14025:2006, EN 15804:2012+A2:2019/AC:2021

BeingThere[™] for the environment



Program : EPD Australasia Program Operator : EPD Australasia Limited EPD EPD Registration Number : S-P-10224 Version : 1.0 Publication Date : 2023-09-15 Version Date : 2023-09-15 Valid Until : 2028-09-15





An EPD should provide current information and may be updated if conditions change. The stated validity is therefore subject to the continued registration and publication at <u>www.environdec.com</u>.

CONTENTS

PAGE

- 1 Program Information and Verification
- 2 Who We Are
 - Xypex Australia
 - Service, Value and Quality
- 3 Beingthere™
 - Our Mission
 - Our Vision
- 4 Local Manufacturing
 - Sustainable Supply Chain

5 Xypex Concentrate

• Environmental Product Declaration

6 Xypex Modified

- Environmental Product Declaration
- 7 Manufacturing Process

7 System Boundaries

- Scope of Declaration
- Process Flow Diagram
- Upstream Processes
- Core Processes
- Downstream Processes
- End-of-Life Scenarios

11 Life Cycle Assessment Methodology

- Foreground Data
- Background Data
- Electricity
- Allocation
- Cut-off Criteria
- Key Assumptions

PAGE

12 Assessment Indicators

- Potential Environmental Impacts Core Indicators
- Potential Environmental Impacts Additional Indicators
- Use of Resources Parameters
- Waste Production
- Environmental Indicators for EN 15804 + A1
- Additional Environmental Indicators

15 Environmental Performance for Xypex Concentrate

- Potential Environmental Impacts Core Indicators
- Potential Environmental Impacts Additional Indicators
- Use of Resources
- Waste Production
- Output Flows
- Additional Results in accordance to EN 15804:2012+A1:2013
- Carbon Footprint

17 Environmental Performance for Xypex Modified

- Potential Environmental Impacts Core Indicators
- Potential Environmental Impacts Additional Indicators
- Use of Resources
- Waste Production
- Output Flows
- Additional Results in accordance to EN 15804:2012+A1:2013
- Carbon Footprint

20 Sustainability Rating Schemes Credits

Green Star and IS Rating Tool

21 GreenTag Certification

Beingthere[™] with sustainable solutions

22 Beingthere™

- Collaboration
- Whole of Life Cycle
- Low Carbon Construction
- Global Testing
- 23 References

Note: EN 15804:2012+A1:2013 compliant results are also given in this document to assist comparability across EPDs and support use in tools such as Green Star and IS Rating.

PROGRAM INFORMATION AND VERIFICATION

Program Operator	EPD Australasia Limited 315a Hardy Street, Nelson 7010, New Zealand <u>info@epd-australasia.com</u> New Zealand Phone: 09 889 2909 Australia Phone: 02 8005 8206 <u>http://www.epd-australasia.com</u>
Declaration Owner	Xypex Australia 76 Merkel Street, Thurgoona, NSW, 2640, Australia <u>xypeng@xypex.com.au</u> 02 6040 2444 <u>xypex.com.au</u>
EPD Produced by	Pangolin Associates Level 15/175, Pitt St, NSW, 2000, Australia <u>info@pangolin.com.au</u> 02 8005 8620 <u>https://pangolinassociates.com/</u>
EPD Registration Number	S-P-10224
EPD version	1.0
Publication Date	2023-09-15
Valid Until	2028-09-15
Revision Date	
Reference Year for Data	2021-07-01/2022-06-30
Geographical Scope	Australia
Standard	EN 15804:2012+A2:2019 served as the core Product Category Rules (PCR)
Product Category Rules (PCR)	Product Category Rules - Construction Products- PCR 2019:14 VERSION 1.2.5
PCR review was conducted by	The Technical Committee of the International EPD® System. Review chair: Claudia A. Peña, University of Concepción, Chile. Contact via <u>info@environdec.com</u>
Independent third-party verification of the declaration and data, according to ISO 14025:2006	EPD Verification (External) EPD Process Certification
Third Party verifier, approved by EPD Australasia	Rob Rouwette, start2see Pty Ltd 040 383 4470 <u>Rob.rouwette@start2see.com.au</u>
Procedure for follow-up of data duringEPD validity involves third party verifier	Ves Vo

The EPD owner, Xypex Australia, has the sole ownership, liability and responsibility for the EPD.

This EPD is valid for two specific products: Xypex Concentrate and Xypex Modified. No averaging has taken place.

EPDs within the same product category but registered in different EPD programmes, or not compliant with EN 15804, may not be comparable. For two EPDs to be comparable, they must be based on the same PCR (including the same version number) or be based on fully-aligned PCRs or versions of PCRs; cover products with identical functions, technical performances and use (e.g. identical declared/functional units); have equivalent system boundaries and descriptions of data; apply equivalent data quality requirements, methods of data collection, and allocation methods; apply identical cut-off rules and impact assessment methods (including the same version of characterisation factors); have equivalent content declarations; and be valid at the time of comparison.

For further information about comparability, see EN 15804 and ISO 14025.

ENVIRONMENTAL PRODUCT DECLARATION: XYPEX COATINGS

WHO WE ARE

Xypex Australia


Xypex Crystalline Technology has been established in Canada since 1969 and in Australia, as Xypex Australia with the one owner, since 1991. Xypex products are currently distributed to over 80 countries worldwide.

As an industry leader, Xypex Australia embraces Corporate Social Responsibility very seriously and is conscious of all social, environmental and economic factors that may impact on society. In recognition of this responsibility, Xypex Australia has adopted practices and research that supports the development of a 'Whole of Life', sustainable construction philosophy to all construction industry stakeholders. This philosophy is to advise the industry that by increasing the life and durability of civil and commercial infrastructure, it will provide long-term gains and benefits to not only the building and construction industry, but society as a whole.

Service, Value and Quality

Xypex Australia is dedicated to improving building standards within Australia and are committed to customised solutions to meet our client's needs in line with our holistic service value to drive innovation in concrete durability and waterproofing that results in providing ecological resilience and further supports long lasting concrete infrastructure.

Our brand of '*No Equal*[™] is an extension of our already well known Xypex brand that embodies the commitment we have to high performance systems in concrete. No Equal[™] in service and No Equal[™] in technology. By investing in your concrete durability and protection from inception, and recognising the benefits, both socially and financially, in meeting your project needs, investing in a quality solution that stands by its commitment to longer lasting concrete structures and a lower whole of life carbon impact is crucial in the industry-wide shift to more sustainable construction.



ENVIRONMENTAL PRODUCT DECLARATION: XYPEX COATINGS

Beingthere[®]

The Xypex Australia team are passionate in not only what they do, but why they do it. With a Corporate Vision centred around contributing to something greater for generations to come, the Xypex Group focuses on delivering a consultative approach with all clients and enquiries. We know that in order to truly understand the concept of Beingthere[™] for our Clients, the key is to listen.

Continual improvement, reassessing our processes and challenging our own thinking are key to ensure we are aligning to our own values, our Client's needs, and setting the industry standard for service, supply and expertise to the Construction Industry.

Our Mission To facilitate an environment for our people that promotes social responsibility and encourages the growth of knowledge, skills and proficiencies in each person; to empower them to deliver an exceptional level of service, supply and expertise to the Construction Industry that cannot be equaled.

The Xypex team is adaptive and embraces the challenges of Market Growth and Leadership, and the continual improvement of Standards, whilst maintaining and exceeding Customer and Supplier service expectations.

Our Vision

Our Vision is to support and drive Environmental Awareness in all that we do, ensuring that our business practices provide sustainable solutions to Society as a whole, that leads and results in contributing to the delivery of creating durable and sustainable Concrete Infrastructure, for many generations to come.

"What we believe we achieve"





LOCAL MANUFACTURING

Sustainable Supply Chain

Xypex Australia are proud to manufacture in Australia, servicing our client's needs across all States and Territories.

Our custom-built Head Office and Manufacturing site in Albury, New South Wales, supports keeping jobs local, supply chains simple and distribution readily available and flexible to meet our customers' requirements for both ease of supply and sustainable, low carbon solutions. Using a combination of imported and local raw materials, we are able to manufacture thousands of tonnes of Xypex product per year, meeting the continual increase of demand. our mission of Beingthere[™] in everything we do is underpinned by; our focus of commitment to our teams by keeping jobs local and our obligation to our clients to provide the highest quality concrete durability solutions, and our vision for the broader community.





DECLARED PRODUCTS

The product range covered by this EPD are Xypex Concentrate and Xypex Modified

XYPEX CONCENTRATE

Environmental Product Declaration

Declared Unit: This EPD provides data for 1kg of Xypex Concentrate, manufactured by Xypex Australia in Albury, Australia.

Xypex Concentrate is the most chemically active product within the Xypex Crystalline Waterproofing System. When mixed with water, this light grey powder is applied as a cementitious slurry coat to above ground or below ground concrete, either as a single coat or as the first of a two-coat application. Xypex prevents the penetration of water and other liquids from any direction, even under high hydrostatic pressure, by causing a catalytic reaction that produces a non-soluble crystalline formation within the pores and capillary tracts of concrete and cement-based materials. It is also mixed in Dry-Pac form for sealing strips at construction joints, or for the repairing of cracks, faulty construction joints and honeycombing.

Xypex Concentrate complies with the requirements of AS 4020:2018 Standard for products for use in contact with drinking water.

ANZSIC Code: 1899 Other Basic Chemical Product Manufacturing n.e.c. **UN CPC Code:** 35499 Other chemical products n.e.c.

Product Content: The composition of 1 kg of Xypex Concentrate and its packaging is presented below':

Product Component	Weight (kg)	Post consumer recycled material (weight-%)	Biogenic material (weight% and kg C/kg)
Silica Sand	0.30-0.35	0	0 resp. 0
Portland Cement	0.32-0.37	0	0 resp. 0
Base Mix	0.20-0.25	0	0 resp. 0
Hydrated Lime	0.10-0.15	0	0 resp. 0
Packaging Component	Weight (kg)	Weight-% versus the product	Weight biogenic carbon (kg C/kg)
Polypropylene bucket and lid	0.07	6.53%	0
Steel handle	0.005	0.47%	0

The products do not contain biogenic carbon and recycled material inputs.

Xypex Concentrate is compliant with the European REACH regulation (EC) 1907/2006 and does not release any hazardous substances when used as recommended. The product does not include substances listed in the latest "Candidate List of Substances of Very High Concern for authorisation" in quantities >0.1% by mass.

For safe use and maintenance, refer to the product Safety Data Sheet (SDS) available under Technical Data at https://www.xypex.com.au/products/coatings/xypex-concentrate.

' Proprietary composition. The exact product composition can be provided by Xypex Australia on demand (<u>xypenq@xypex.com.au</u>)



5



XYPEX MODIFIED

Environmental Product Declaration

Declared Unit: This EPD provides data for Ikg of Xypex Modified, manufactured by Xypex Australia in Albury, Australia.

Xypex Modified can be applied as a second coat to reinforce Xypex Concentrate, or applied by itself to damp proof the exterior of foundation walls.

Applied as a second coat, Xypex Modified chemically reinforces Xypex Concentrate where two coats are required and produces a harder finish. Where damp-proofing is required, a single coat of Modified may be used as an alternative to a spray/tar emulsion. Xypex prevents the penetration of water and other liquids from any direction, even under high hydrostatic pressure, by causing a catalytic reaction that produces a non-soluble crystalline formation within the pores and capillary tracts of concrete and cement-based materials.

Xypex Modified complies with the requirements of AS 4020:2005 Standard for products for use in contact with drinking water.

ANZSIC Code: 1899 Other Basic Chemical Product Manufacturing n.e.c. **UN CPC Code:** 35499 Other chemical products n.e.c.

Product Content: The composition of 1 kg of Xypex Modified and its packaging is presented below²:

Product Component	Weight (kg)	Post consumer recycled material (weight-%)	Biogenic material (weight% and kg C/kg)
Silica Sand	0.40-0.45	0	0 resp. 0
Portland Cement	0.30-0.35	0	0 resp. 0
Base Mix	0.20-0.25	0	0 resp. 0
Hydrated Lime	0.05-0.10	0	0 resp. 0
Packaging Component	Weight (kg)	Weight-% versus the product	Weight biogenic carbon (kg C/kg)
Polypropylene bucket and lid	0.07	6.53%	0
Steel handle	0.005	0.47%	0

The products do not contain biogenic carbon and recycled material inputs.

Xypex Modified is compliant with the European REACH regulation (EC) 1907/2006 and does not release any hazardous substances when used as recommended. The product does not include substances listed in the latest "Candidate List of Substances of Very High Concern for authorisation" in quantities >0.1% by mass.

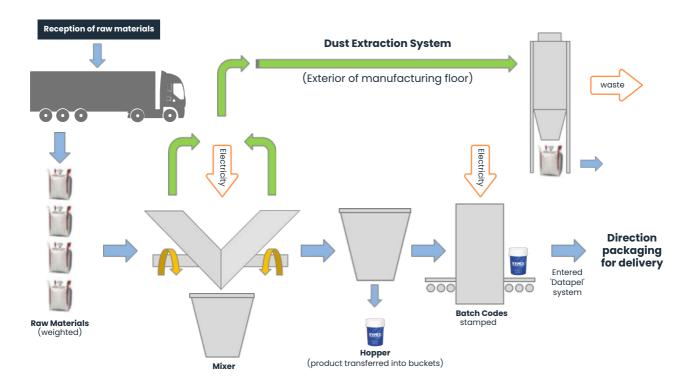
For safe use and maintenance, refer to the product Safety Data Sheet (SDS) available under Technical Data at https://www.xypex.com.au/products/coatings/xypex-modified.

² Proprietary composition. The exact product composition can be provided by Xypex Australia on demand (<u>xypenq@xypex.com.au</u>)



MANUFACTURING PROCESS

The diagram summarises the key manufacturing processes to manufacture Xypex Concentrate and Xypex Modified in Albury



SYSTEM BOUNDARIES

This is EPD cradle to gate with options, modules C1–C4, and module D (A1–A3, A4–A5, C1–C4, D). It includes life cycle stages from extraction of raw materials, transport, manufacturing, installation, and disposal and/or recycling at the end-of-life.

The LCA excludes the use stage (modules B1-B7) due to the inability to predict how the material will be used following its installation (different application scenarios for each product).

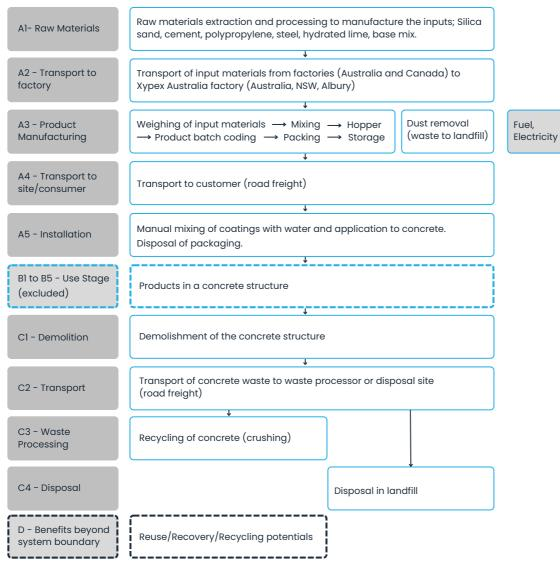
Module D sits outside the system boundary. It indicates a reuse, recovery and/or recycling potential of the products beyond the system boundary.

Scope of Declaration:

Module	Life Cycle Sub-Stage	Life Cycle Main Stage	Module Declared	Geographical Scope	Specific Data Used	Variation Products	Variation Sites
Al	Raw material supply		x	AU (NSW, VIC), CA (British Columbia)			
A2	Transport	Product stage	x	AU (NSW, VIC), CA (British Columbia)	<30%	0%	None
A3	Manufacturing		х	AU (NSW)			
A4	Transport	Installation process	х	AU	-	-	-
A5	Construction/Installation	stage	x	AU	-	-	-
B1	Use		ND	-	-	-	-
B2	Maintenance		ND	-	-	-	-
B3	Repair		ND	-	-	-	-
B4	Replacement	Use stage	ND	-	-	-	-
B5	Refurbishment		ND	-	-	-	-
B6	Operational energy use		ND	-	-	-	-
B7	Operational water use		ND	-	-	-	-
Cl	Deconstruction/Demolition		x	AU	-	-	-
C2	Transport		х	AU	-	-	-
C3	Waste processing	End-of-life	х	AU	-	-	-
C4	Waste disposal		x	AU	-	-	-
D	Reuse-Recovery-Recycling potential	Benefits and loads beyond the system boundary	x	AU	-		

*X = included in the EPD, ND = module is not declared in the study (such a declaration should not be regarded as an indicator result of zero)

Process Flow Diagram



Upstream Processes

The upstream processes include processes of module A1 – Material extraction and supply to produce all the raw materials (Silica sand, cement, polypropylene, steel, hydrated lime, base mix) required by Xypex Australia to manufacture its products. It also includes transport of the raw materials to Xypex factory in Australia (via road and sea freight).

Core Processes

The core processes are under module A3 and include:

- Dry mixing of the dry raw materials in a Gedge mixing machine at the factory in Albury, Australia.
- Packaging of the product in polypropylene buckets with lid and steel handle with Polypropylene grip. The buckets are then put on pallets using an LPG forklift and wrapped with low density polypropylene film.

Downstream Processes

The downstream processes are under Module A4 to C4, including:

 A4 - Transportation from the production gate to Xypex Australia's warehouses and transportation from Xypex Australia warehouses to the construction sites or concrete plants. To estimate the average distance travelled from manufacturing facility to the consumer, an average distance from Xypex Australia facility to warehouse and then from warehouse to the client was selected as average of the 2021-07-01 to 2022-06-20 records as presented below:

Product name	Manufacturing site to Xypex warehouses (km)	Xypex warehouses to construction site (km)	Modelled mode of transport
Xypex Concentrate	879.57	90.75	Road Freight 16-32 metric ton lorry (0.209 kg diesel/km)
Xypex Modified	634.00	37.38	Road Freight 16-32 metric ton lorry (0.209 kg diesel/km)

A5 - Preparation of the product and mixing with concrete. Xypex coatings products are mixed with water (0.4L water/kg coatings product) first and then applied/added to concrete by brush, rollers, trowels, or putty knife. The transport of packaging bucket to landfill via road freight is also included (assumed 100km distance between site and landfill with Road Freight 16-32 metric ton lorry (0.209 kg diesel/km)).

(Use phase is excluded)

End-of-Life Scenarios

The end-of-life is modelled with a scenario as per the 2018-19 waste accounts published by Australian government³. At the end of the product's life, 81% of the concrete (along with the Xypex products) is assumed to be recycled and the remaining 19% of the concrete is disposed in landfill.

- C1 –This includes dismantling of the concrete structure in which Xypex products are used. This step is estimated using generic scenario for the demolition of concrete at construction sites (requiring 0.0437 MJ of diesel/kg of Xypex coatings).
- C2 Transport of waste generated at the end-of-life to a recycling factory or a landfill site (estimated at 100 km from the deconstruction site and modelled with the same mode of transport than stage A4).
- C3 For the base case scenario, it is assumed that 81 % of the product total weight mixed in concrete goes to recycling.
- C4 Disposal of concrete in a landfill site. For the base case scenario, it is assumed that 19 % of the product total weight mixed in concrete goes to landfill.
- D Potential of reuse/recovery/recycling of all the materials going through module C3 (crushed concrete aggregates used to replace virgin aggregates).

End of life scenarios parameters per kg of declared unit (kg Xypex Concentrate and kg Xypex Modified)

End of Life			
Parameters	Unit	Total	
Xypex Coatings collected separately	kg	0.00	
Xypex Coatings collected with mixed construction waste	kg	1.00	
Recovery for re-use	kg	0.00	
Recovery for recycling	kg	0.81	
Recovery for energy recovery	kg	0.00	
Disposal to landfill	kg	0.19	

LIFE CYCLE ASSESSMENT (LCA) METHODOLOGY

Foreground Data

Xypex Australia has supplied primary data for its manufacturing operations (stage A3) and transport of the product to the construction site (stage A4) for the one-year period of 2021-07-01 and 2022-06-30.

Background Data

Background data (e.g. for energy and transport processes, raw material extraction and manufacturing) have predominantly been sources from AusLCI database (v1.35) and Ecolnvent database (v3.8) using Simapro software version 9.4.0.2. Background data have been published between 2012 and 2022.

Electricity

For electricity consumption outside of Xypex Australia's manufacturing site, the electricity consumption (activity data) is taken as embedded in the Ecoinvent 3.8 and AUSLCI 1.35 processes selected in SimaPro.

The manufacturing of the products by Xypex Australia (module A3) is done in New South Wales using low voltage electricity. To model the potential impacts of electricity consumption at the manufacturing site, AUSLCI 1.35 database models the grid mixes using the National Greenhouse Accounts Factors, 2017.⁴ Other air and water pollution data are taken from the National Pollutant Inventory from the Department of Environment and Heritage and Water

In 2017, the following sources contributed to the electricity supply: hydropower for 5.7%, black coal for 80.5%, natural gas for 5.4%, oil product for 0.5%, biomass for 1.6%, wind energy for 2.7% of the supply, small scale solar for 2.6%, and large scale solar for $0.9\%^5$. The GHG GWP factor of the 2017 NSW electricity mix 'Electricity, low voltage, New South Wales/AU U' based on the EN 15804+A2 method is 0.907 kg CO_2 -e/kWh.

Allocation

The key material production processes that require allocation is:

• Shared electricity and LPG consumption at the Albury factory: five product ranges are produced at the factory. The share of electricity and LPG consumption has been allocated on a mass basis (total production mass of the five product categories during the period FY2022, i.e. 2021-07-01 until 2022-06-30.)

No secondary materials (that require allocation) are used in the product system.

Cut-off Criteria

The cut-off criteria applied is 1% of renewable and non-renewable primary energy usage and 1% of the total mass input of a process. The following processes are excluded:

- · Contribution of capital goods such as equipment production and infrastructure (crane, machinery, trucks)
- Personnel-related impacts, such as workers' transportation to and from the factories, and installation sites.

Those processed are non-attributable to the products and would contribute less than 10% to the GWP-GHG indicator. This does not mean that they do not carry any environmental impacts throughout the life cycle.

Key Assumptions

The key choices and assumptions in the LCA are:

- The selection of background data from SimaPro to model the environmental impacts of coatings products when no foreground data was available.
- Xypex Concentrate and Xypex Modified composition: The composition of Xypex products is taken from Xypex's internal operating systems. These data are of high accuracy.
- To estimate the average distance travelled from manufacturing facility to the consumer (A4), an average distance from Xypex Australia facility to warehouse and then from warehouse to the client was selected as average of the FY2022 records.
- No direct data for demolition is available. Background data is taken from LCA software. It is assumed that 19% of the concrete mixed with Xypex product end up in landfill. The building demolition is assumed to be done with skid-steer loaders as per AUSLCI background data.
- The transport of waste materials to waste treatment facility is assumed to be done over a 100 km distance.

The end-of-life scenarios are based on a set of assumptions that may influence the outcome of the assessment. It is important to understand the scenarios before drawing conclusions based on this EPD.

⁴ <u>http://auslci.com.au/Documents/AUSLCI_Manual%20V1_1.pdf</u>

⁵ https://www.energy.gov.au/sites/default/files/Australian%20Energy%20Statistics%2C%20Table%200%20Electricity%20generation%20by%20fuel%20type%202018-19%20and%202019.pdf

ASSESSMENT INDICATORS

The background LCA serves as the foundation for this EPD. An LCA analyses the environmental processes in the value chain of a product. It provides a comprehensive evaluation of all upstream and downstream material and energy inputs and outputs. The results are provided for a range of environmental impact categories, in line with EN 15804:2012+A2:2019. The estimated impact results are only relative statements, which do not indicate the endpoints of the impact categories, exceeding threshold values, safety margins and/or risks.

Potential environmental impacts - core indicators according to EN 15804:2012+A2:2019

Environmental Indicators	Environmental Indicators Abbreviation	Unit
Global Warming Potential - total	GWP-total	kg CO₂ eq
Global Warming Potential – fossil fuels	GWP-fossil	kg CO₂ eq
Global Warming Potential - biogenic	GWP-biogenic	kg CO₂ eq
Global Warming Potential - land use and land use change	GWP-luluc	kg CO₂ eq
Depletion Potential of the Stratospheric Ozone Layer	ODP	kg CFC-11 eq
Acidification potential	AP	mol H+ eq
Eutrophication potential - freshwater	EP-freshwater	kg P eq
Eutrophication potential - marine	EP-marine	kg N eq
Eutrophication potential - terrestrial	EP-terrestrial	mol N eq
Formation potential of tropospheric ozone	POCP	kg NMVOC eq
Abiotic depletion potential of non-fossil resources*	ADP-minerals & metals	kg Sb eq
Abiotic depletion potential of fossil resources*	ADP-fossil	MJ
Water user (deprivation potential)*	WDP	m ³ world deprived

Potential environmental impacts - additional indicators according to EN 15804:2012+A2:2019

Environmental Indicators	Environmental Indicators Abbreviation	Unit
Particulate Matter emissions	РМ	Disease incidence
lonising Radiation – human health ***	IRP	kBq U-235 eq
Eco-toxicity - freshwater*	ETP-fw	CTUe
Human toxicity potential – cancer effects*	HTP-c	CTUh
Human toxicity potential – non-cancer effects*	HTP-nc	CTUh
Land use related impacts / soil quality*	SQP	dimensionless

Use of resources parameters

Environmental Indicators	Environmental Indicators Abbreviation	Unit
Use of renewable primary energy excluding renewable primary energy resources used as raw materials	PERE	MJ
Use of renewable primary energy resources used as raw materials	PERM	MJ
Total use of renewable primary energy resources	PERT	MJ
Use of non-renewable primary energy excluding non-renewable primary energy resources used as raw materials	PENRE	MJ
Use of non-renewable primary energy resources used as raw materials	PENRM	MJ
Total use of non-renewable primary energy resources	PENRT	MJ
Use of secondary material	SM	kg
Use of renewable secondary fuels	RSF	MJ
Use of non-renewable secondary fuels	NRSF	MJ
Net use of freshwater	FW	m³

Waste production and output flow parameters

Environmental Indicators	Environmental Indicators Abbreviation	Unit
Hazardous waste disposed	HWD	kg
Non-hazardous waste disposed	NHWD	kg
Radioactive waste disposed	RWD	kg
Components for re-use	CRU	kg
Materials for recycling	MFR	kg
Materials for energy recovery	MER	kg
Exported energy - electrical	EEE	MJ
Exported energy – thermal	EET	MJ

Results aligned with EN 15804:2012+A1:2013 standard are provided to assist our customers who want to use this EPD in tools, such as the Infrastructure Sustainability Council's Sustainability Rating Tool, that are currently based on this method.

Environmental indicators for EN 15804:2012+A1:2013

Environmental Indicators	Environmental Indicators Abbreviation	Unit
Global warming potential	GWP	kg CO₂ eq
Ozone layer depletion	ODP	kg CFC-11 eq
Acidification potential	AP	kg SO ₂ eq
Eutrophication potential	EP	kg PO₄³- eq
Photochemical ozone creation potential	POCP	kg C₂H₄ eq
Abiotic depletion potential for non-fossil resources	ADPE	kg Sb eq
Abiotic depletion potential for fossil resources	ADPF	MJ

Additional Environmental indicator

Environmental Indicators	Environmental Indicators Abbreviation	Unit
Climate impact**	GWP-GHG	kg CO₂ eq

* The results of this environmental impact indicator shall be used with care as the uncertainties on these results are high or as there is limited experience with the indicator.

** This indicator is calculated using the characterisation factors from the IPCC AR5 report (IPCC 2013) and has been included in the EPD following the PCR. The indicator is more likely to be in line with other GHG reporting in Australia and New Zealand.

*** This impact category deals mainly with the eventual impact of low dose ionizing radiation on human health of the nuclear fuel cycle. It does not consider effects due to possible nuclear accidents, occupational exposure nor due to radioactive waste disposal in underground facilities. Potential ionizing radiation from the soil, from radon and some construction materials, is also not measured by this indicator.

ENVIRONMENTAL PERFORMANCE

Results are presented using the scientific notation (i.e. 1.18E+00 should be read as 1.18, or 1.01E-01 as 0.101).

Xypex Concentrate

In accordance to EN 15804:2012+A2:2019 Potential environmental impacts – core indicators according to EN15804:2012+A2:2019 (Results per 1 kg of Xypex Concentrate)

WDP	ADP-fossil	ADP-minerals & metals	POCP	EP-terrestrial	EP-marine	EP-freshwater	AP	ODP	GWP-luluc	GWP-biogenic	GWP-fossil	GWP-total	Indicator
m³ world deprived	LM	kg Sb eq	kg NMVOC eq	mol N eq	kg N eq	kg P eq	mol H⁺ eq	kg CFC-11 eq	kg CO2 eq	kg CO2 eq	kg CO2 eq	kg CO2 eq	Unit
8.42E+00	9.90E+00	4.02E-07	4.30E-03	1.37E-02	1.47E-03	2.95E-06	5.29E-03	7.44E-08	1.07E-04	1.52E-02	1.16E+00	1.18E+00	A1-A3
7.06E-02	1.32E+00	8.75E-11	3.46E-04	1.43E-03	1.30E-04	7.65E-09	3.59E-04	1.88E-08	4.51E-08	1.05E-05	1.01E-01	1.01E-01	Α4
7.03E-05	1.01E-03	8.15E-14	1.25E-07	4.84E-07	4.42E-08	1.00E-11	1.98E-07	1.23E-11	3.49E-11	9.56E-09	7.36E-05	7.36E-05	A5
3.00E-03	5.08E-02	4.34E-12	4.73E-06	1.76E-05	1.61E-06	5.40E-10	8.91E-06	5.90E-10	1.77E-09	4.07E-07	3.64E-03	3.64E-03	C1
9.54E-03	1.74E-01	1.48E-11	9.50E-05	3.89E-04	3.56E-05	9.04E-10	1.14E-04	2.02E-09	6.05E-09	1.30E-06	1.30E-02	1.30E-02	C2
4.53E-02	4.01E-02	8.25E-10	5.94E-06	2.22E-05	2.04E-06	2.88E-09	1.23E-05	4.19E-10	1.54E-09	4.77E-06	3.43E-03	3.43E-03	C3
4.60E-04	6.30E-03	5.28E-13	5.89E-07	2.19E-06	2.01E-07	6.81E-11	1.13E-06	7.36E-11	2.18E-10	6.17E-08	4.54E-04	4.54E-04	C4
-2.23E-01	-1.67E-02	-3.78E-10	-1.64E-05	-6.23E-05	-5.80E-06	-5.90E-09	-3.99E-05	1.00E-10	1.65E-10	-2.18E-05	-5.03E-03	-5.05E-03	٥

Potential environmental impacts - additional indicators according to EN15804:2012+A2:2019 (Results per 1 kg of Xypex Concentrate)

SQP	HTP-nc	HTP-c	ETP-fw	IRP	PM	Indicator
dimensionless	CTUh	CTUh	CTUe	kBq U-235 eq	Disease incidence	Unit
1.15E+00	2.38E-08	1.02E-10	4.98E+00	4.94E-03	2.62E-08	A1-A3
9.41E-03	2.58E-10	2.14E-12	3.46E-01	2.03E-06	3.37E-09	Α4
1.40E-03	2.50E-13	2.49E-15	2.87E-04	1.51E-09	1.27E-12	A5
2.45E-04	1.34E-11	1.36E-13	1.48E-02	7.53E-08	7.48E-09	C1
7.80E-04	1.69E-11	2.13E-13	5.05E-02	2.57E-07	6.42E-10	C2
9.02E+00	1.86E-11	5.58E-13	1.23E-02	6.70E-07	8.89E-11	C3
1.06E-02	1.63E-12	1.67E-14	1.82E-03	9.32E-09	6.14E-12	C4
7.16E+00	-1.69E-11	-4.24E-13	-2.72E-03	-1.05E-07	-3.54E-10	D

Indicator	Unit	A1-A3	Α4	A5	CI	C2	C3	C4	٥
PERE	M	2.40E-01	1.64E-03	1.68E-06	7.06E-05	2.23E-04	7.27E-04	1.11E-05	-5.62E-03
PERM	M	0.00E+00							
PERT	M	2.40E-01	1.64E-03	1.68E-06	7.06E-05	2.23E-04	7.27E-04	1.11E-05	-5.62E-03
PENRE	M	1.24E+01	1.41E+00	1.09E-03	5.45E-02	1.86E-01	4.81E-02	6.77E-03	-7.04E-02
PENRM	M	0.00E+00							
PENRT	M	1.24E+01	1.41E+00	1.09E-03	5.45E-02	1.86E-01	4.81E-02	6.77E-03	-7.04E-02
SM	kg	0.00E+00							
RSF	ΓM	0.00E+00							
NRSF	ΓM	0.00E+00							
FW	m3	9.04E-02	1.98E-04	1.50E-07	7.49E-06	2.55E-05	1.71E-05	9.32E-07	-1.13E-03
Waste production (Results per 1 kg of Xypex Concentrate)	of Xiney Concenti	ratal							

Use of resources (Results per 1 kg of Xypex Concentrate)

Waste production (Results per 1 kg of Xypex Concentrate)

RWD	NHWD	HWD	Indicator
kg	kg	kg	Unit
3.80E-12	1.06E-03	4.30E-07	A1-A3
0.00E+00	1.22E-05	0.00E+00	Δ4
0.00E+00	7.00E-02	0.00E+00	A5
0.00E+00	5.26E-07	0.00E+00	C]
0.00E+00	1.66E-06	0.00E+00	C2
0.00E+00	5.14E-06	0.00E+00	C3
0.00E+00	1.90E-01	0.00E+00	C4
0.00E+00	-3.68E-05	0.00E+00	٥

Output flows (Results per 1 kg of Xypex Concentrate)

EEE	MER	MFR	CRU	Indicator
M	kg	kg	kg	Unit
0.00E+00	0.00E+00	0.00E+00	0.00E+00	A1-A3
0.00E+00	0.00E+00	0.00E+00	0.00E+00	Α4
0.00E+00	0.00E+00	0.00E+00	0.00E+00	A5
0.00E+00	0.00E+00	0.00E+00	0.00E+00	CI
0.00E+00	0.00E+00	0.00E+00	0.00E+00	C2
0.00E+00	0.00E+00	8.10E-01	0.00E+00	C3
0.00E+00	0.00E+00	0.00E+00	0.00E+00	C4
0.00E+00	0.00E+00	0.00E+00	0.00E+00	D

E

Ę

0.00E+00

0.00E+00

0.00E+00

0.00E+00

0.00E+00

0.00E+00

0.00E+00

0.00E+00

Xypex ConcentrateAdditional Results for in accordance to EN 15804:2012+A1:2013
Potential environmental impacts – mandatory indicators according to EN15804:2012+A1:2013 (Results per 1 kg of Xypex Concentrate)

ADPF	ADPE	POCP	EP	AP	ODP	GWP	Indicator
M	kg Sb eq	kg C₂H₄ eq	kg PO₄³- eq	kg SO ₂ eq	kg CFC-11 eq	kg CO ₂ eq	Unit
1.22E+01	4.03E-07	7.20E-04	7.02E-04	3.44E-03	7.59E-08	1.13E+00	A1-A3
1.30E+00	8.81E-11	2.86E-05	4.47E-05	2.58E-04	1.48E-08	1.00E-01	Α4
9.99E-04	8.20E-14	1.92E-08	1.52E-08	1.50E-07	9.69E-12	7.31E-05	A5
5.01E-02	4.37E-12	9.24E-07	5.55E-07	6.99E-06	4.66E-10	3.61E-03	C1
1.71E-01	1.49E-11	1.36E-05	1.20E-05	6.25E-05	1.59E-09	1.28E-02	C2
4.50E-02	8.25E-10	7.33E-07	7.08E-07	6.25E-06	3.31E-10	3.40E-03	C3
6.23E-03	5.3IE-13	1.16E-07	6.89E-08	8.73E-07	5.82E-11	4.51E-04	C4
-7.06E-02	-2.22E-08	-8.54E-07	-4.63E-06	-1.42E-05	2.69E-11	-6.47E-03	D

Carbon footprint in line with Australian climate change reporting frameworks (Results per 1 kg of Xypex Concentrate)

GWP-GHG	Indicator	
kg CO₂ eq	Unit	
1.13E+00	A1-A3	
1.01E-01	A4	
7.33E-05	A5	
3.62E-03	C1	
1.28E-02	C2	
3.41E-03	C3	
4.52E-04	C4	
-5.05E-03	D	

~
ວ
Ð
×
7
2
X
.
Q
<u>u</u>

Xypex Modified In accordance to EN 15804:2012+ A2:2019 Potential environmental impacts – core indicators according to EN15804:2012+A2:2019 (Results per 1 kg of Xypex Modified)	012+A2:2019 - core indicators acc	ording to EN1580	4:2012+A2:2019 (R	esults per 1 kg of X	ypex Modified)				
Indicator	Unit	A1-A3	Α4	A5	C1	C2	C3	C4	D
GWP-total	kg CO ₂ eq	1.08E+00	9.96E-02	5.66E-03	3.64E-03	1.30E-02	3.43E-03	1.52E-03	-5.05E-03
GWP-fossil	kg CO ₂ eq	1.08E+00	9.96E-02	5.65E-03	3.64E-03	1.30E-02	3.43E-03	1.52E-03	-5.03E-03
GWP-biogenic	kg CO ₂ eq	6.32E-03	1.03E-05	5.87E-07	4.07E-07	1.30E-06	4.77E-06	1.76E-07	-2.18E-05
GWP-luluc	kg CO ₂ eq	1.06E-04	4.44E-08	2.52E-09	1.77E-09	6.05E-09	1.54E-09	7.27E-10	1.65E-10
ODP	kg CFC-11 eq	7.62E-08	1.85E-08	1.05E-09	5.90E-10	2.02E-09	4.19E-10	2.43E-10	1.00E-10
AP	mol H+ eq	5.10E-03	3.53E-04	2.00E-05	8.91E-06	1.14E-04	1.23E-05	6.06E-06	-3.99E-05
EP-freshwater	kg P eq	2.91E-06	7.52E-09	4.31E-10	5.40E-10	9.04E-10	2.88E-09	1.97E-10	-5.90E-09
EP-marine	kg N eq	1.30E-03	1.27E-04	7.18E-06	1.61E-06	3.56E-05	2.04E-06	1.52E-06	-5.80E-06
EP-terrestrial	mol N eq	1.33E-02	1.40E-03	7.90E-05	1.76E-05	3.89E-04	2.22E-05	1.66E-05	-6.23E-05
POCP	kg NMVOC eq	4.18E-03	3.40E-04	1.92E-05	4.73E-06	9.50E-05	5.94E-06	4.20E-06	-1.64E-05

ot
Ð
7
0
-
9
ž
irc
S
R
ē
nt
ta
3
00
ac
ŝ
Ĩ
additi
0
iti
0
a
3
<u>q</u> ;
Ő.
at
to
SJIC
Ð
00
8
ž
Ξ÷
6
4
Ö
m
\geq
N15
N158
N15
N15804
N158
N15804:201
N15804:2012
N15804:2012+A
N15804:2012+A
N15804:2012+A2:2
N15804:2012+A2
N15804:2012+A2:2
N15804:2012+A2:2019
N15804:2012+A2:2019 (R
N15804:2012+A2:2019 (Res
N15804:2012+A2:2019 (Re
N15804:2012+A2:2019 (Res
N15804:2012+A2:2019 (Results _k
N15804:2012+A2:2019 (Results
N15804:2012+A2:2019 (Results _k
N15804:2012+A2:2019 (Results per 1 k
N15804:2012+A2:2019 (Results _k
N15804:2012+A2:2019 (Results per 1 k
N15804:2012+A2:2019 (Results per 1 kg of
N15804:2012+A2:2019 (Results per 1 kg of
N15804:2012+A2:2019 (Results per 1 kg of Xyp
N15804:2012+A2:2019 (Results per 1 kg of Xype
N15804:2012+A2:2019 (Results per 1 kg of Xyp
N15804:2012+A2:2019 (Results per 1 kg of Xypex M
N15804:2012+A2:2019 (Results per 1 kg of Xypex Mc
N15804:2012+A2:2019 (Results per 1 kg of Xypex Modi
N15804:2012+A2:2019 (Results per 1 kg of Xypex Modifi
N15804:2012+A2:2019 (Results per 1 kg of Xypex Modifie
N15804:2012+A2:2019 (Results per 1 kg of Xypex Modifi
N15804:2012+A2:2019 (Results per 1 kg of Xypex Modifie

ADP-minerals & metals ADP-fossil

kg Sb eq ž

WDP

m³ world deprived

7.74E+00 9.90E+00 4.02E-07

6.94E-02

3.96E-03 7.37E-02 4.90E-12

9.54E-03

4.53E-02

1.30E-03

-2.23E-01 -1.67E-02

5.08E-02 3.00E-03

> 1.74E-01 1.48E-11

4.01E-02

2.09E-02

4.34E-12

8.25E-10

1.78E-12

-3.78E-10

8.60E-11 1.30E+00

SQP	HTP-nc	HTP-c	ETP-fw	IRP	PM	Indicator
dimensionless	CTUh	CTUh	CTUe	kBq U-235 eq	Disease incidence	Unit
1.16E+00	2.33E-08	1.01E-10	4.59E+00	4.86E-03	2.50E-08	A1-A3
9.25E-03	2.54E-10	2.11E-12	3.40E-01	2.00E-06	3.31E-09	Α4
1.91E-03	1.45E-11	1.2IE-13	1.93E-02	1.14E-07	1.87E-10	A5
2.45E-04	1.34E-11	1.36E-13	1.48E-02	7.53E-08	7.48E-09	Ċ
7.80E-04	1.69E-11	2.13E-13	5.05E-02	2.57E-07	6.42E-10	C2
9.02E+00	1.86E-11	5.58E-13	1.23E-02	6.70E-07	8.89E-11	C3
1.07E-02	4.65E-12	4.86E-14	6.06E-03	3.09E-08	1.45E-09	C4
-1.69E-11	-4.24E-13	-2.72E-03	-1.05E-07	-3.54E-10	0.00E+00	D

Indicator	Unit	A1-A3	Α4	A5	CI	C2	C3	C4	D
PERE	ΓM	2.34E-01	1.54E-03	1.32E-05	7.06E-05	2.23E-04	7.27E-04	3.08E-05	-5.62E-03
PERM	M	0.00E+00							
PERT	M	2.34E-01	1.54E-03	1.32E-05	7.06E-05	2.23E-04	7.27E-04	3.08E-05	-5.62E-03
PENRE	LM	1.24E+01	1.33E+00	1.10E-02	5.45E-02	1.86E-01	4.81E-02	2.24E-02	-7.04E-02
PENRM	LM	0.00E+00	0.00E+00	8.91E-04	0.00E+00	0.00E+00	0.00E+00	0.00E+00	0.00E+00
PENRT	LM	1.24E+01	1.33E+00	1.10E-02	5.45E-02	1.86E-01	4.81E-02	2.24E-02	-7.04E-02
SM	kg	0.00E+00							
RSF	ΓM	0.00E+00							
NRSF	Ъ	0.00E+00	0.00E+00	1.23E-07	0.00E+00	0.00E+00	0.00E+00	0.00E+00	0.00E+00
FW	m³	8.07E-02	1.86E-04	1.54E-06	7.49E-06	2.55E-05	1.71E-05	3.08E-06	-1.13E-03
Waste production (Results per 1 kg of Xypex Modified)	of Xvpex Modified)							

Use of resources (Results per 1 kg of Xypex Modified)

uits per i kg ot xypex modi

RWD	NHWD	HWD	Indicator
kg	kg	kg	Unit
3.80E-12	9.95E-04	4.30E-07	A1-A3
0.00E+00	1.15E-05	0.00E+00	Α4
0.00E+00	7.00E-02	0.00E+00	A5
0.00E+00	5.26E-07	0.00E+00	C1
0.00E+00	1.66E-06	0.00E+00	C2
0.00E+00	5.14E-06	0.00E+00	C3
0.00E+00	1.90E-01	0.00E+00	C4
0.00E+00	-3.68E-05	0.00E+00	D

Output flows (Results per 1 kg of Xypex Modified)

		1		-					
Indicator	Unit	A1-A3	Α4	A5	CI	C2	C3	C4	D
CRU	kg	0.00E+00							
MFR	kg	0.00E+00	0.00E+00	0.00E+00	0.00E+00	0.00E+00	8.10E-01	0.00E+00	0.00E+00
MER	kg	0.00E+00							
EEE	LM	0.00E+00							

EET

Ę

0.00E+00

0.00E+00

0.00E+00

0.00E+00

0.00E+00

0.00E+00

0.00E+00

0.00E+00

Xypex Modified

Additional Results for in accordance to EN 15804:2012+A1:2013 Potential environmental impacts – mandatory indicators according to EN15804:2012+A1:2013 (Results per 1 kg of Xypex Modified)

ADPF	ADPE	POCP	EP	AP	ODP	GWP	Indicator
MJ	kg Sb eq	kg C₂H₄ eq	kg PO4 ³⁻ eq	kg SO ₂ eq	kg CFC-11 eq	kg CO2 eq	Unit
1.21E+01	4.02E-07	7.06E-04	5.34E-04	3.32E-03	7.80E-08	1.04E+00	A1-A3
1.22E+00	8.26E-11	2.68E-05	4.19E-05	2.42E-04	1.39E-08	9.40E-02	Α4
1.01E-02	6.99E-13	2.19E-07	3.28E-07	1.96E-06	1.14E-10	7.75E-04	A5
5.01E-02	4.37E-12	9.24E-07	5.55E-07	6.99E-06	4.66E-10	3.61E-03	C]
1.7IE-01	1.49E-11	1.36E-05	1.20E-05	6.25E-05	1.59E-09	1.28E-02	C2
4.50E-02	8.25E-10	7.33E-07	7.08E-07	6.25E-06	3.31E-10	3.40E-03	C3
2.06E-02	1.79E-12	6.78E-07	5.16E-07	3.98E-06	1.92E-10	1.50E-03	C4
-7.06E-02	-2.22E-08	-8.54E-07	-4.63E-06	-1.42E-05	2.69E-11	-6.47E-03	۵

Carbon footprint in line with Australian climate change reporting frameworks (Results per 1 kg of Xypex Modified)

GWP-GHG	Indicator	
kg CO₂ eq	Unit	
1.04E+00	A1-A3	
9.89E-02	A4	
5.61E-03	A5	
3.62E-03	C]	
1.28E-02	C2	
3.41E-03	C3	
1.51E-03	C4	
-5.05E-03	D	

Sustainability Rating Schemes Credits

This EPD can contribute to the achievements of credit points under Green Star rating tools and IS rating scheme (IS) specifically within the Responsible, Sustainable Products, Lifecycle Assessment, Leadership and Innovation credit categories.

This EPD also provides:

- Environmental performance information including life cycle stages from extraction of raw materials, transport, manufacturing, Environmental performance information including the cycle stages non-extraction of dwinning installation, and disposal and/or recycling at the end-of-life.
 Carbon footprint data for use in Scope 3 carbon footprint calculations of your supply chain.
 A wide range of environmental metrics, such as water, energy and waste.





GREENTAG CERTIFICATION

Beingthere[™] with sustainable solutions

Xypex Concentrate and Xypex Modified are recognised by Global Green Tag International, holding a GreenRate™ 'Level A' Certification⁶. This certification follows a whole-of-sustainability assessment and is a highly recognised third party Sustainable Product Certification that aligns with industry sustainability rating tool credit requirements.

These certified products have been examined to ensure Fit-for-Purpose and meet the Building Code compliance requirements, driven by a comprehensive audit process.

This certification assesses Health, Ecotoxicity and the other Priority Assessment Criteria of the products.

It examines different aspects of each product including resource use, recycled and rapidly renewable content, waste reduction and greenhouse gas and water footprints.

The endorsement by GreenTag highlights the progressive nature of Xypex Australia in continuing to show Industry Leadership, with a focus on the importance of sustainability and driving concrete sustainability in all that we do.

This GreenRate[™] certification is unique to Xypex Australia products within the industry and enables credits for Sustainable Products within both the Green Building Council of Australia's and the Infrastructure Sustainability Council's sustainability ratings tools.

trust brands

"Together we can build a more sustainable future now and for future generations to come."

⁶ https://www.xypex.com.au/pdf/products/technical-data/concentrate/greentag-concentrate.pdf and https://www.xypex.com.au/pdf/products/technicaldata/modified/greentag-modifed.pdf

Collaboration

Beingthere™ transcends the four walls of Xypex Australia. We are committed to Beingthere™ for our Team and our Clients through the consultative approach we take in collaboration and partnering to deliver our aligned vision of a sustainable construction industry.

Whole of Life Cycle

Understanding whole of life cycle impact is crucial in the management of concrete infrastructure. At Xypex Australia we provide solutions that assist in maintenance scheduling and return to service planning, thereby reducing the need for early replacement or expensive repair of concrete structures, underpinning our focus of reducing carbon emissions and our commitment to concrete sustainability.

Low Carbon Construction

We have long put sustainability and the environment at the forefront of Xypex Australia's purpose. We understand the wider impact to the client, the environment and the industry by not placing environmental best practice at the forefront of what we do and how critical is it in determining the ultimate carbon footprint of construction.

Global Testing

Our investment in testing has been ongoing since inception. Testing globally has been active for even longer. The broader company takes pride in putting solutions to the test in a range of environments to give clients peace of mind and comfortability with these proven long-term, sustainable solutions for waterproofing and durability performance.



REFERENCES

AS/NZS 4020:2018

Testing of products for use in contact with drinking water

AusLCI

2021 Australian Life Cycle Inventory database v1.35, https://www.auslci.com.au/

Ecoinvent

Life Cycle Inventory (LCI) database v3.8 https://ecoinvent.org/the-ecoinvent-database/

EN 15804:2012+A1:2013

Sustainability of construction works – Environmental product declarations – Core rules for the product category of construction products .

EN 15804:2012+A2:2019/AC:2021

Sustainability of construction works - Environmental product declarations - Core rules for the product category of construction products

Environdec PCR

Product Category Rules - Construction Products - PCR 2019:14 VERSION 1.2.5

ISO 14040:2006

Environmental management - Life cycle assessment - Principles and framework. International Organization for Standardization, Geneva, Switzerland, 2006

ISO 14044:2006

Environmental management - Life cycle assessment - Requirements and guidelines. International Organization for Standardization, Geneva, Switzerland, 2006

ISO 14025:2006

Environmental labels and declarations - Type III environmental declarations - Principles and procedures. International Organization for Standardization, Geneva, Switzerland, 2006

Global GreenTag GreenRate™

https://www.globalgreentag.com/service-greenrate.html

Xypex Concentrate Data Sheet

https://www.xypex.com.au/pdf/products/technical-data/concentrate/conc-aus.pdf

Xypex Concentrate Safety Data Sheet

https://www.xypex.com.au/pdf/products/technical-data/concentrate/sds-aus-xypex-concentrate-modified_dsl.pdf

Xypex Modified Data Sheet

https://www.xypex.com.au/pdf/products/technical-data/modified/mod-aus.pdf

Xypex Modifed Safety Data Sheet

https://www.xypex.com.au/pdf/products/technical-data/modified/sds-aus-xypex-concentrate-modified-ds1.pdf

Xypex Concentrate Global GreenTag GreenRate™ Certification

https://www.xypex.com.au/pdf/products/technical-data/concentrate/greentag-concentrate.pdf

Xypex Modified Global GreenTag GreenRate™ Ce Global GreenTag GreenRate™ Certificationrtification

https://www.xypex.com.au/pdf/products/technical-data/modified/greentag-modifed.pdf

Xypex Concentrate Compliance to AS/NZS 4020:2018 Testing of Products for use in contact with Drinking Water https://www.xypex.com.au/pdf/product-ga-cert/AS4020-2018/Final_PT-4677-320045-concentrate.pdf

Xypex Modified Compliance to AS/NZS 4020:2005 Testing of Products for use in contact with Drinking Water https://www.xypex.com.au/pdf/product-ga-cert/compliant/as4020_modified.pdf